

# **CONTENTS**

<b>&gt;&gt;</b>	2020 Senior Leadership and Board of Directors	2
<b>&gt;&gt;</b>	2020 Financial Report	3
<u>&gt;&gt;</u>	2020 Quality Measures of Care	4
<b>&gt;&gt;</b>	2020 Patient Demographics	5



## **2020 SENIOR LEADERSHIP**

Tammy Green, MPH, CHES	Chief Executive Officer
Vadette Fowler, CPA	Chief Financial Officer
Rachel Samuelson, MD	Chief Medical Officer
Ghazal Ringler, DMD	Chief Dental Officer
Sarah Baylous	Chief Operations Officer
Kevin Shreve	Chief Information Officer
Scharla Baker, SHRM-CP	.Chief Human Resources Officer
Shannon Savage, MPH Chief Commun	nications & Development Officer

### **2020 BOARD OF DIRECTORS**

Our board of directors is composed of volunteers, the majority of who must be patients or patient representatives. The board accepts applications throughout the year, and more information is available by going to www.anhc.org or emailing executiveassistant@anhc.org.

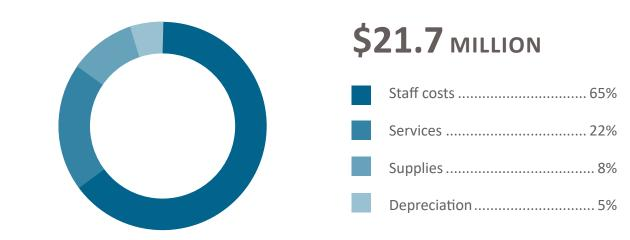
Sarah Nash (Epidemiologist)	Board Chair
Josh Hemsath (Agnew::Beck Consulting)	Vice Chair
Brandi Zeman (Delta Constructors)	Treasurer
Terri Lomax (State of Alaska, DEC)	Secretary
Michelle Nesbett (Nesbett & Nesbett, P.C.)	Past Chair
Harold Johnston, MD (retired)	
Molly O'Malley (Hope Community Resources)	
Robert Onders, MD (Alaska Pacific University)	
Karen Turner (Providence Health & Services)	
Leah Van Sandt (Independent Care Provider)	
Leroy Williams (retired)	

# 2020 Financial Report\*

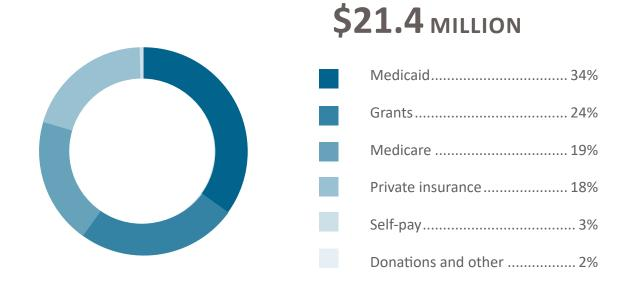
## \$3.74 million

in uncompensated care to uninsured and lowincome patients

#### **EXPENSES**



#### **REVENUE**



<sup>\*2020</sup> revenue and expenses are based on fiscal year 2020, ending June 30, 2020.

# 2020 Quality **Measures of Care**

#### Patients Screened for Tobacco Use and Counseled for Cessation



Goal: 83% of patients 18 or older

CY20 Rate: 87.1% of patients 18 or older

#### Patients Screened for Depression and Provided a Follow-up Plan



Goal: 70% of patients 12 or older

CY20 Rate: 88.1% of patients 12 or older

#### Patients with Controlled Hypertension (High Blood Pressure)



Goal: 60% of hypertensive patients 18 to 85

CY20 Rate: 52.5% of hyertensive patients 18 to 85

2020 national average: 58% of hypertensive patients 18 to 85

#### **Patients with Diabetes Out of Control or Untested**



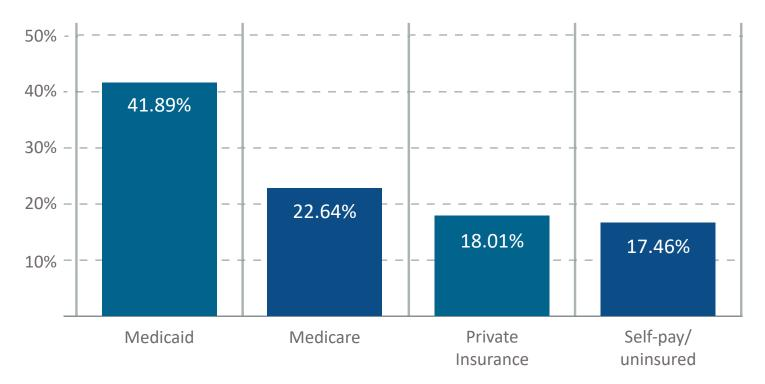
Goal: 27% of diabetic patients 18 to 75

CY20 Rate: 31.6% of diabetic patients 18 to 75

2020 national average: 35.6% of diabetic patients 18 to 75

# 2020 Patient Demographics\*

#### PATIENTS BY PAYOR SOURCE

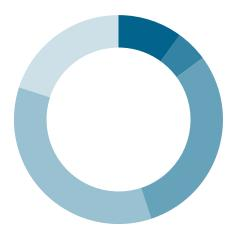





### Information is based on







#### **AGE**



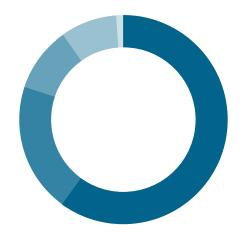


#### **RACIAL DIVERSITY**

African American/Black	12.20%
American Indian/Alaska Native	0.79%
Asian	18.13%
Caucasian/White	49.45%
More than one race	8.31%
Pacific Islander/Native Hawaiian	8.54%
Unreported	2.58%

15.37% of ANHC patients identify as Hispanic or Latino.

18% of ANHC patients were provided with health care services in a language other than English.



#### INCOME

as a percentage of the federal poverty level

Less that 100%	59.37%
101% – 150%	18.58%
151% – 200%	11.42%
Greater than 200%	8.28%
Other/unknown	2.56%



#### **OUR MISSION**

To be a trusted partner in every person's wellness by providing integrated, compassionate, and high-quality health care, regardless of ability to pay.

#### **OUR VISION**

Accessible care for a healthy Anchorage

#### **OUR VALUES**

Respect | Compassion | Personal Integrity | Excellence | Collaborative Spirit

Anchorage Neighborhood Health Center 4951 Business Park Boulevard Anchorage, AK 99503 907-743-7200 www.anhc.org



